TFLEX COMBI











The all-round powerful tunnel lighting solution

TFLEX COMBI is a revolutionary, modular-based lighting solution for enhancing the road tunnel lighting experience.

Part of the TFLEX lighting concept, TFLEX COMBI is the combination of TFLEX MODULE and its driver box, TFLEX DRIVE. This association provides optimised, energy-efficient lighting solutions for all typical tunnel zones from entry to exit.

An advanced, fully integrated system with lighting, cabling and control, it guarantees the lowest energy consumption while respecting the most stringent tunnel lighting requirements and standards.

Integrating the latest digital and optical technology, TFLEX COMBI ensures high visual performance for an improved driving experience.















TFLEX COMBI | SUMMARY

Schréder

Concept

TFLEX COMBI provides a flexible and homogeneous solution that meets the tunnel lighting requirements of various specific zones (threshold, transition, interior and exit).

Made of robust and sustainable materials (aluminium, steel and glass), TFLEX COMBI ensures long-lasting performance in the harshest tunnel environments. With a tool-free philosophy for the opening/closing and smart cabling, TFLEX COMBI facilitates installation and maintenance operations to minimise costs and traffic disruption.

TFLEX COMBI combines the energy efficiency of LED technology with the photometric performance of the latest LensoFlex[®] platform developed by Schréder. It integrates specific tunnel optics for symmetrical, pro-beam or counter-beam (CBL) lighting distributions to optimise lighting levels on road and wall surfaces while providing high visual comfort.

The TFLEX COMBI lighting modules have been developed to enable constant dimming. Equipped with a double circuit, TFLEX COMBI can either be dimmed completely, partially or even have 50% of its LEDs switched off. This possibility not only maximises energy savings, it also extends the lifetime of the complete installation and reduces the need for disruptive maintenance.

TFLEX COMBI is a complete tunnel solution that includes lighting modules, dedicated driver box (TFLEX DRIVE), smart cabling with quick-on QPD connectors and advanced control systems to improve safety for drivers and to provide major operational benefits for tunnel managers.



The TFLEX COMBI is a complete tunnel lighting solution designed to suit all kinds of tunnel projects.



Tool-free, fire rated cables and connectors reduce the installation time dramatically and improve installation quality and reliability.



TFLEX COMBI's driver box, TFLEX DRIVE, is equipped with the latest control technologies to provide the best solution in tunnel lighting management.



TFLEX COMBI offers various mounting options for ceiling or wall mounting with fixed or tiltable fixations.

TYPES OF APPLICATION

• TUNNELS & UNDERPASSES

KEY ADVANTAGES

• Flexibility: modular approach with wide range of lighting distributions

- Compact, lightweight and easy to install
- Two electrical circuits for enhanced dimming possibilities, optimised power factor and longer lifespan
- High quality and robust materials
- Designed for long-lasting performance
- Tool-free access for easy maintenance

TFLEX COMBI | VERSIONS

Schréder

TFLEX COMBI | TFLEX COMBI 1



TFLEX COMBI | TFLEX COMBI 2



TFLEX COMBI | TFLEX COMBI 3



TFLEX COMBI | PHOTOMETRY

Schréder



LensoFlex[®]4

LensoFlex[®]4 maximises the heritage of the LensoFlex[®] concept with a very compact yet powerful photometric engine based upon the addition principle of photometric distribution. The number of LEDs in combination with the driving current determines the intensity level of the light distribution. With optimised light distributions and very high efficiency, this fourth generation enables the products to be downsized to meet application requirements with an optimised solution in terms of investment.

 ${\sf LensoFlex}^{\otimes}4$ optics can feature backlight control to prevent intrusive lighting, or a glare limiter for high visual comfort.

	- Tr	
		IFMIN T
11 0001		LENNO DIO

Schréder

Advanced Tunnel System 4 (ATS 4)

The ATS 4 (Advanced Tunnel System 4) is a powerful tunnel lighting control system for precise remote dimming and switching of each individual connected luminaire, based on various tunnel parameter inputs (emergency exits, smoke extraction system, traffic cameras, etc.).

The ATS 4 permanently communicates with the Lumgates, an RS422 closed-loop device connected to the luminaire drivers, to control the light intensity and provide command/reporting features.



Lumgate V4

The Lumgate is a luminaire control unit that acts as an interface between the lighting management system and the tunnel luminaires or driver boxes. Connected to the luminaire drivers, it switches the drivers on/off, controls the light intensity and provides command/reporting features.

It is suitable for installation in driver boxes or directly in the luminaire. It communicates with the driver via 0-10V or DALI command. This brand new interface includes advanced Inrush Current Limitation Features and a 24 hour fail-safe repeat mode.



Advanced Tunnel System 4 DALI (ATS 4 DALI)

The Advanced Tunnel System 4 DALI provides the essential functions of the ATS 4 over a DALI network protocol, enabling dimming of luminaire clusters to be controlled collectively.

The ATS 4 DALI is the ideal solution to implement a reliable and powerful tunnel lighting control system with streamlined features and optimised costs.



Tunnel Control System 4 (TCS 4)

The Tunnel Control System 4 (TCS 4) is a gateway ensuring the connection/control of the multiple ATS 4 controllers as well as the communication with the central management system of the tunnel infrastructure (SCADA) if applicable.



TFLEX COMBI | CONTROL SYSTEMS FOR TUNNELS

Sensors and cameras

The ATS 4 can be connected to various sensors and cameras to permanently adjust the lighting levels to indoor and outdoor conditions and avoid any visual adaptation problems.






Schréder

Jointly developed by Schréder and Phoenix Contact, the Advanced Tunnel System 4 (ATS 4) has been designed to control every lighting point or clusters of luminaires to perfectly adapt the lighting level according to conditions in the tunnel, to monitor the power consumption and to report the burning hours or any failure to facilitate maintenance. The system includes a selfcommissioning feature and enables scenarios to be adapted remotely at any moment.

PRECISE AND CONTINUOUS DIMMING

ATS 4 provides 25 different dimming levels to precisely adapt the lighting to the real needs. Without any overlighting, the energy consumption is limited to what is absolutely necessary to ensure safe and comfortable driving conditions.

ADAPTIVE LIGHTING ACCORDING TO SPEED



The ATS 4 can be linked to a traffic monitoring system to obtain data regarding speed or density to adapt the lighting level according to safety standards. This option further reduces energy consumption and increases the lifetime of the installation while ensuring the best driving conditions for motorists.

ADAPTIVE LIGHTING ACCORDING TO POLLUTION

Based on cleaning cycles, the ATS 4 can take into account the depreciation of the flux due to dirt accumulation to continuously provide the requested lighting level in the tunnel. No more, no less. This feature offers additional energy savings while providing safety and comfort for users.

FLEXIBILITY

Flexible redundancy offers security on multi-level applications, not only for the lighting.

PLUG AND PLAY COMMISSIONING

This control system is easy to install and configure. The tunnel lighting study can be directly imported into the ATS 4 control system. This unique feature, in combination with the auto-addressing of the Lumgates, leads to an extremely short commissioning time once the fixtures have been installed. The ATS 4 benefits from a complete set of toolless smart cables and connectors, allowing installers to speed up cabling and save valuable time on-site

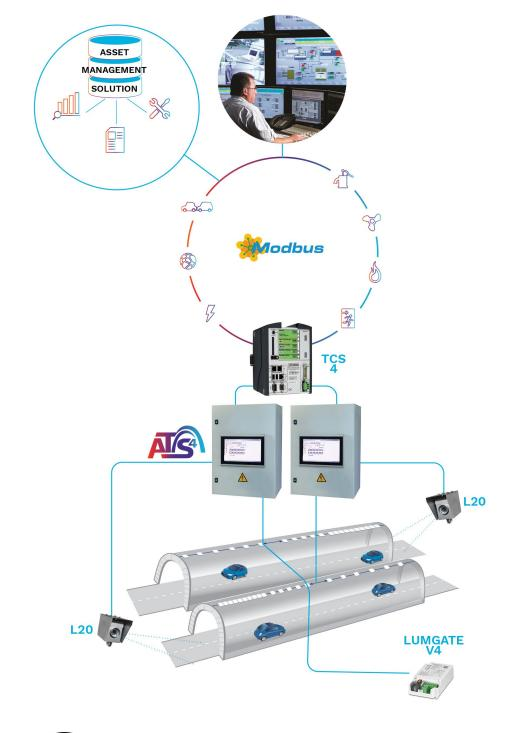
INTERACTION WITH THIRD PARTY SYSTEMS

Every command or signal sent to or coming from a tunnel component (emergency exit, smoke extraction system, traffic management system...) can be used to trigger a responsive lighting scenario. All of the tunnel equipment can be controlled through the same bus command.

MAXIMISED SAFETY

The system enables the easy set-up of emergency and disaster management scenarios.

TFLEX COMBI | SMART TUNNEL ARCHITECTURE





Schréder

TFLEX COMBI | CHARACTERISTICS

GENERAL INFORMATION

Circle Light label	Score ≥90 - The product fully meets circular economy requirements
Driver included	Yes
CE mark	Yes
ENEC certified	Yes
ENEC+ certified	Yes
UL certified	Yes
ROHS compliant	Yes
RCM mark	Yes

HOUSING AND FINISH

Aluminium		
РММА		
Tempered glass		
Polyester powder coating Standard polyester powder coating (C2- C3 according to the ISO 9223-2012 standard) Optional "seaside" polyester powder coating (C4 according to the ISO 9223- 2012 standard) Optional "seafront" polyester powder coating with anodisation (C5-CX according to the ISO 9223-2012 standard)		
AKZO grey 900 sanded		
IP66/IP69		
IK 09		
Compliant with ANSI C 136-31 standard, 3G load Compliant with modified IEC 68-2-6 (0.5G)		
Tool-less access to gear compartment		

• TFLEX COMBI 3 modules with fixed brackets complies with ANSI C 136-31 standard, 3G load

OPERATING CONDITIONS

Operating	-30°C up to +50°C / -22°F up to 122°F
temperature range	
(Ta)	

 \cdot Depending on the luminaire configuration. For more details, please contact us.

ELECTRICAL INFORMATION

Electrical class	Class 1 US, Class I EU, Class II EU
Nominal voltage	220-240V – 50-60Hz 347-480V – 50-60Hz 277V - 50-60Hz
Surge protection options (kV)	10 20
Electromagnetic compatibility (EMC)	EN 55015 / EN 61000-3-2 / EN 61000-3-3 / EN 61547
Control protocol(s)	1-10V, DALI
Control options	Lumgate, Bi-power, Remote management
Associated control system(s)	Advanced Tunnel System 4 (ATS 4) Advanced Tunnel System 4 DALI (ATS 4 DALI)
OPTICAL INFORMATION	I

LED colour temperature	4000K (Neutral White NW 740)
Colour rendering index (CRI)	>70 (Neutral White NW 740)

LIFETIME OF THE LEDS @ TQ 25°C

All configurations	100,000h - L97

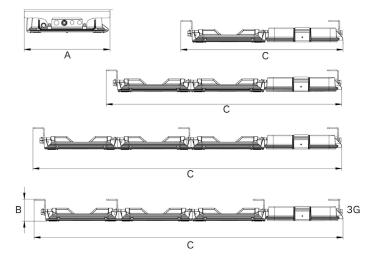
 \cdot Lifetime may be different according to the size/configurations. Please consult us.

DIMENSIONS AND MOUNTING

AxBxC (mm inch)	TFLEX COMBI 1 : 440x117x860 17.3x4.6x33.9 TFLEX COMBI 2 : 440x117x1247 17.3x4.6x49.1 TFLEX COMBI 3 : 440x117x1635 17.3x4.6x64.4
Weight (kg lbs)	TFLEX COMBI 1 : 16.0 35.2 TFLEX COMBI 2 : 23.0 50.6 TFLEX COMBI 3 : 32.0 70.4
Mounting possibilities	Hook(s) for suspension Surface mounting Wall-mounted

 \cdot Size and weight may be different according to the configuration. Please consult us for more information.

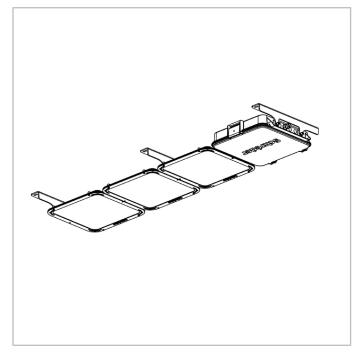
· Various dedicated brackets, swiveling and direct mountings. Please consult the installation sheets.



TFLEX COMBI | MOUNTING OPTION(S)

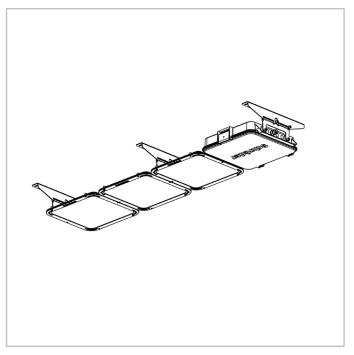
Schréder

TFLEX COMBI | Fixed brackets - more details in the installation sheet

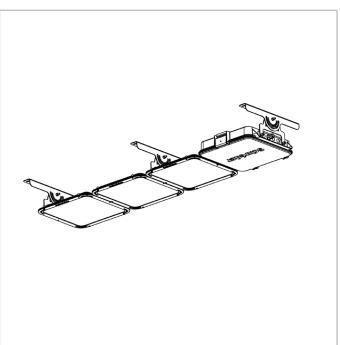


TFLEX COMBI | Pull-out swivelling wall mounting - more details in the installation sheet

TFLEX COMBI | Pull-out swivelling mounting - more details in the installation sheet



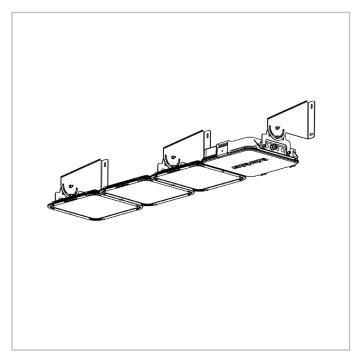
TFLEX COMBI | Adjustable swivelling mounting - more details in the installation sheet



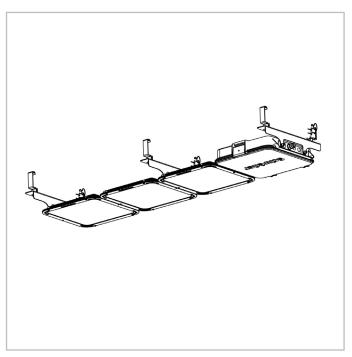
TFLEX COMBI | MOUNTING OPTION(S)

Schréder

TFLEX COMBI | Adjustable swivelling wall mounting - more details in the installation sheet



TFLEX COMBI | Hook fixation - more details in the installation sheet



TFLEX COMBI | PERFORMANCE

Schréder



	Luminaire output flux (lm)		Power consumption (W)		Luminaire efficacy (lm/W)
	Neutral White NW 740				
Number of LEDs	Min	Max	Min	Max	Up to
80	12900	32700	83	264	177

Tolerance on LED flux is \pm 7% and on total luminaire power \pm 5 %



	Luminaire output flux (lm) Neutral White NW 740		Power consumption (W)		Luminaire efficacy (lm/W)
Number of LEDs	Min	Max	Min	Max	Up to
120	19400	49000	128	389	172
160	25900	65400	166	508	177

Tolerance on LED flux is \pm 7% and on total luminaire power \pm 5 %



	Luminaire output flux (lm)		Power		Luminaire
	Neutral V 74		consumption (W)		efficacy (lm/W)
Number of LEDs	Min	Max	Min	Max	Up to
240	69000	90100	520	640	151

Tolerance on LED flux is \pm 7% and on total luminaire power \pm 5 %